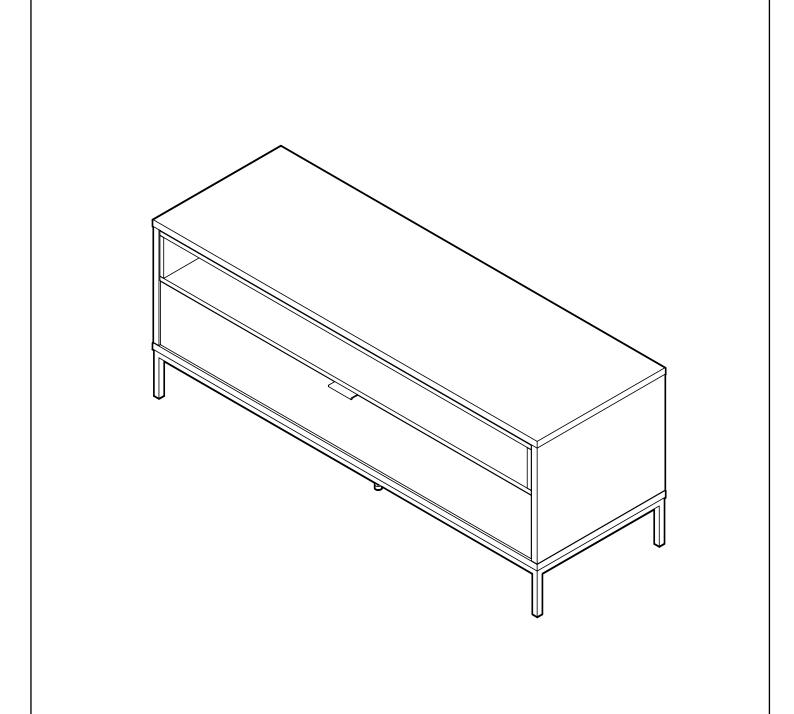
## Chaplin ADCH 1135



Q15668-AI\_r0



PLACE LABEL Q14171-SK HERE 0194 252 4100

CSEurope@Dorel.com

www www.alphasondesigns.com

Dorel Home Furniture Europe, 244 Swan Lane, Hindley Green, Wigan, UK, WN2 4EY

### Chaplin ADCH 1135



Thank you for purchasing this Chaplin TV Cabinet. Please inspectall parts prior to assembly and contact us if there are any damaged or missing components. This must be done before attempting assembly.

#### Pre-assembly preparation

Please check the pack contents before attempting to assemble this product. A full checklist of components is given in this leaflet. If any components are missing, please contact the retailer from whom you bought this product.

This product is HEAVY, it should be assembled as near as possible to the point of use. TAKE CARE WHEN LIFTING to avoid personal injury and (or) damage to the product.

This product takes approximately 40 MINUTES to assemble with 1 PERSON.

The fittings pack contains SMALL ITEMS which should be KEPT AWAY FROM YOUNG CHILDREN.

Read this leaflet in full before commencing assembly to ensure safe and satisfactory operation of this product.

#### **Safety Instructions**

Never drag furniture when moving it, always lift it.

Periodically check all fixings to ensure none have come loose and re-tighten where necessary.

Please take care when handling or moving the furniture as careless handling may cause damage or injury.

Furniture can be dangerous if incorrectly installed. Assembly should be carried out by a competent person. No liability will be accepted for damage or injury caused by incorrectly installed or assembled furniture.

It is recommended that before moving heavy objects to a new location they are completely dis-assembled to avoid personal injury or damage to the furniture. Please be careful to retain all fittings when doing this.

#### Care Instructions

Do not place hot or cold items against or in close proximity to any surface on this product

When cleaning glass or high gloss panels use a damp cloth or leather with washing up liquid or soft soap if necessary; do not use washing powders or other substances containing abrasives as these may scratch the glass. Dry with a soft cloth.

In order to maintain a high quality finish, when cleaning metal, painted or wooden parts please use a soft cloth with a suitable furniture polish if required.

#### **WARNING:**

Do not sit or stand on this product.

Do not attempt to move this product whilst loaded with equipment.

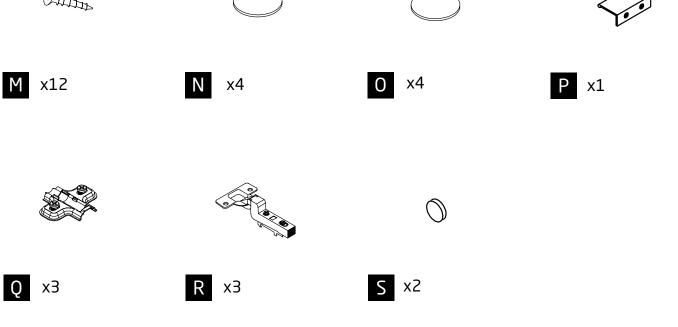
DO NOT OVERTIGHTEN ANY PART OF THIS ASSEMBLY

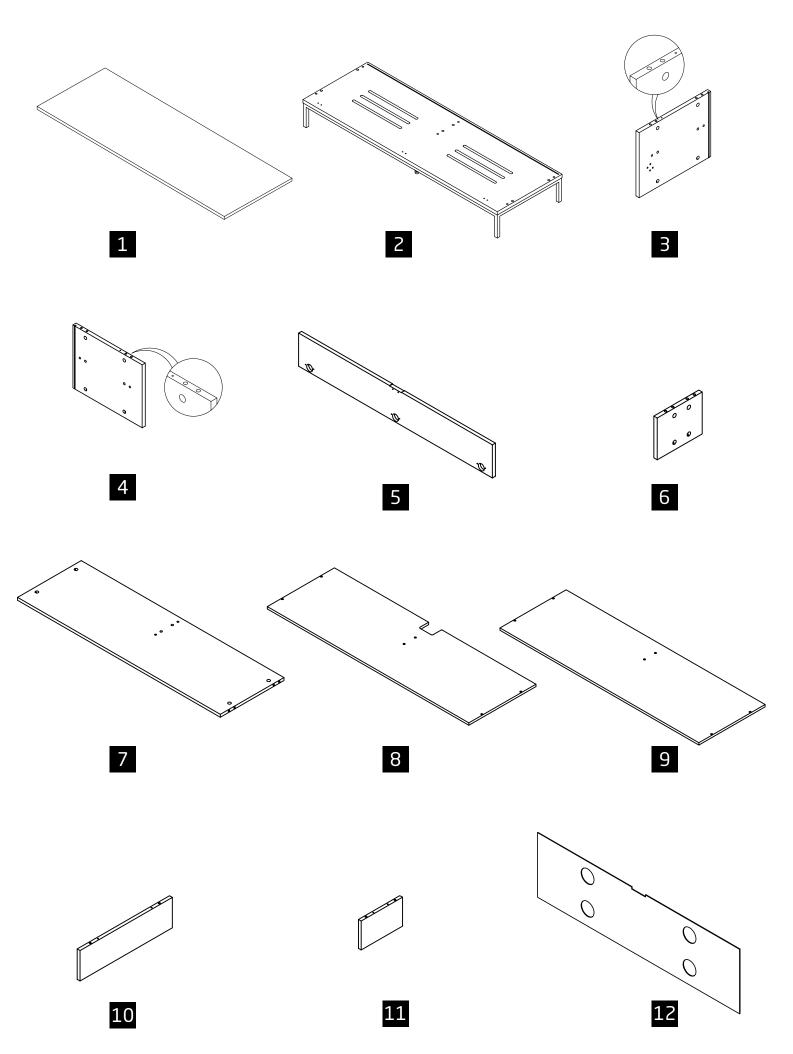
Please Note:Total maximum load for unit should not exceed 100Kg. This product must be assembled in accordance with these assembly instructions. Maximum load for top shelf is 50kg.

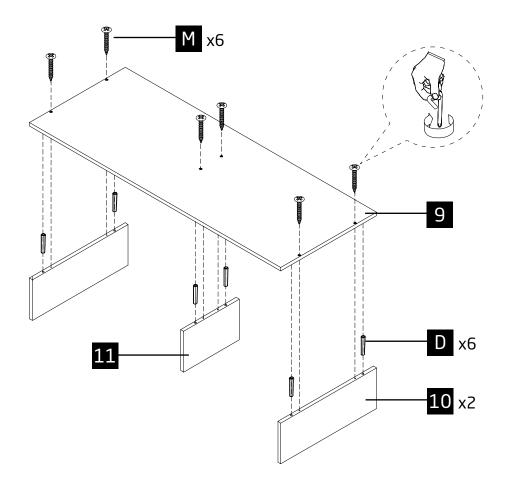
#### PLEASE KEEP THESE INSTRUCTIONS FOR FUTURE REFERENCE

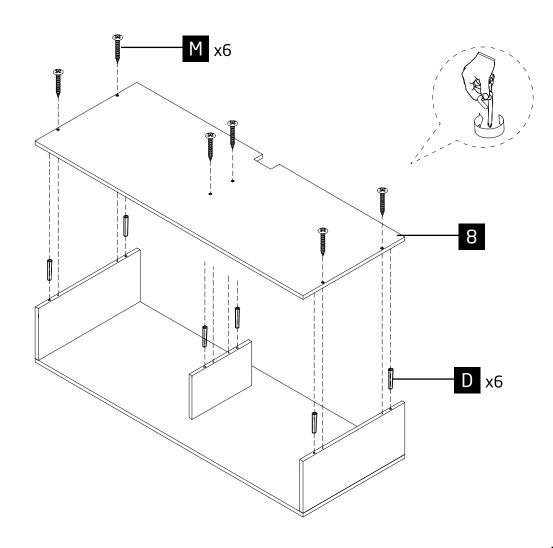
DOREL HOME FURNITURE EUROPE ACCEPTS NO LIABILITY FOR ANY DAMAGE CAUSED THROUGH INCORRECT OR INAPPROPRIATE USE OF THIS PRODUCT.

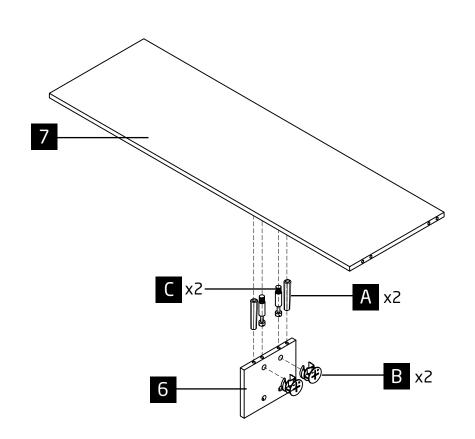
Ø6 x 30 Ø8 x 35 Ø15 x 12 A x16 B x16 C x16 **D** x12 Ø4 x 8 **H** x1 **G** x1 E x1 x1 Ø3 x 18 Ø4 x 12 Ø4 x 15 Omm Omm **K** x2 L x12 x2 x2 Ø4 x 30 Omm

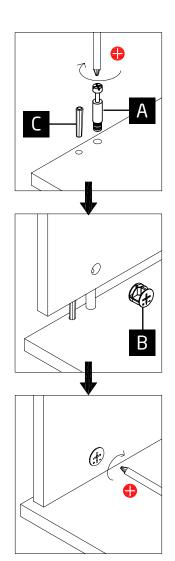


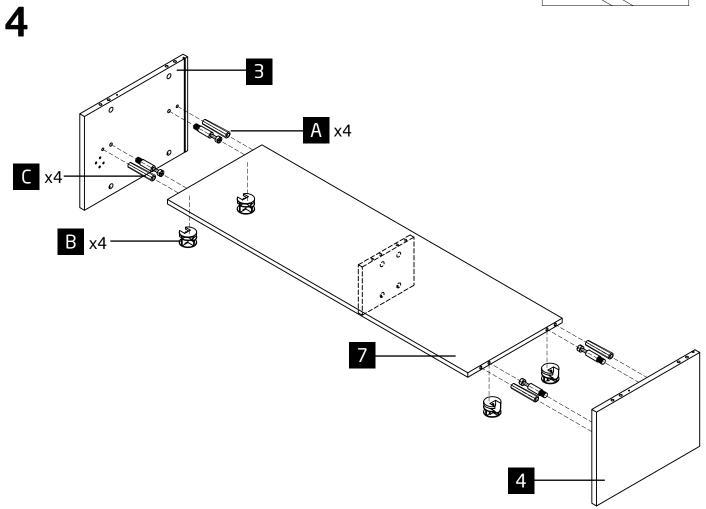


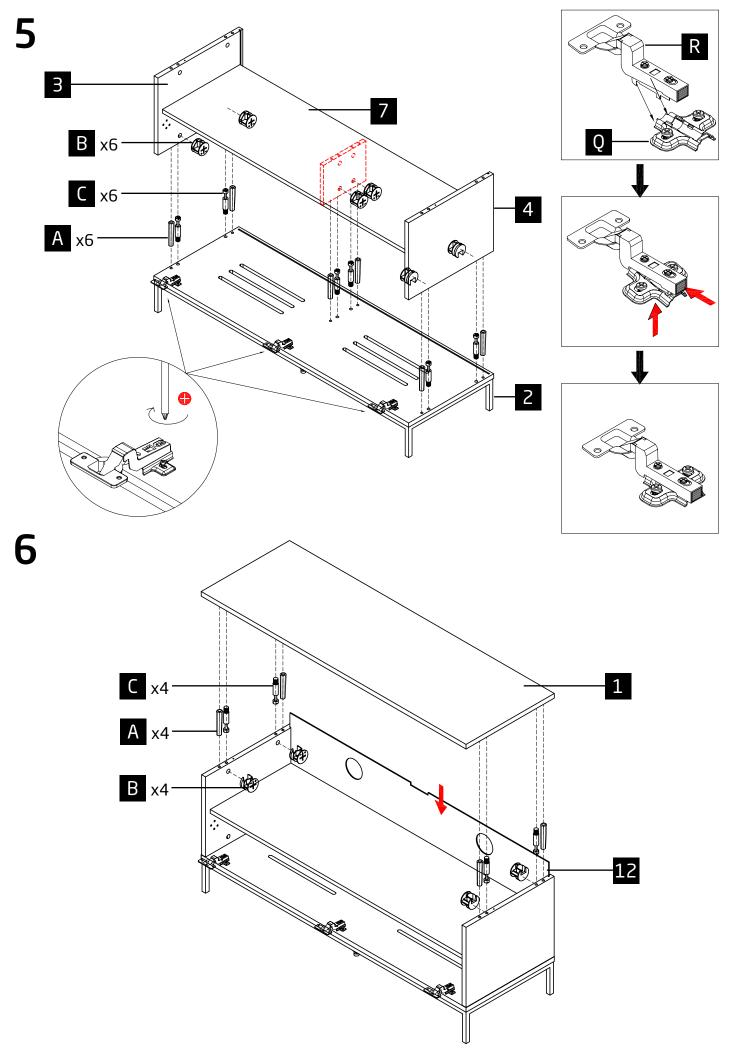


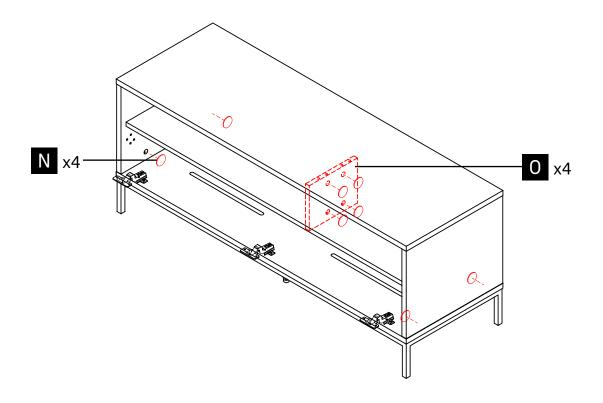


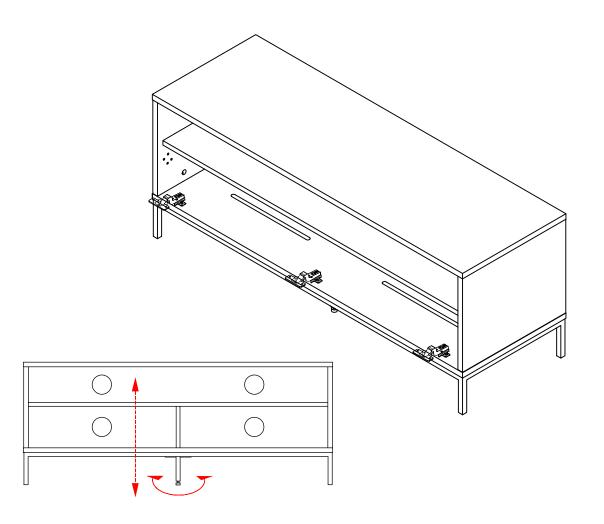


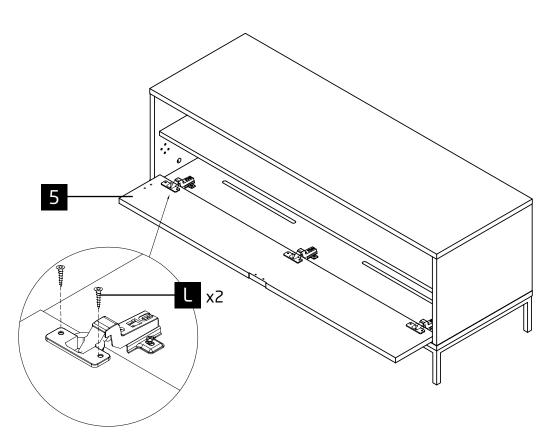


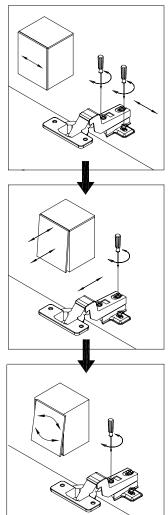


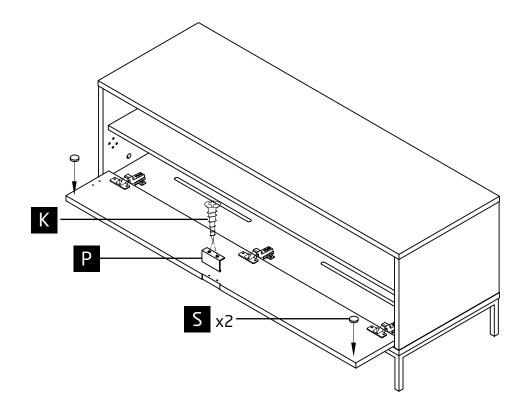


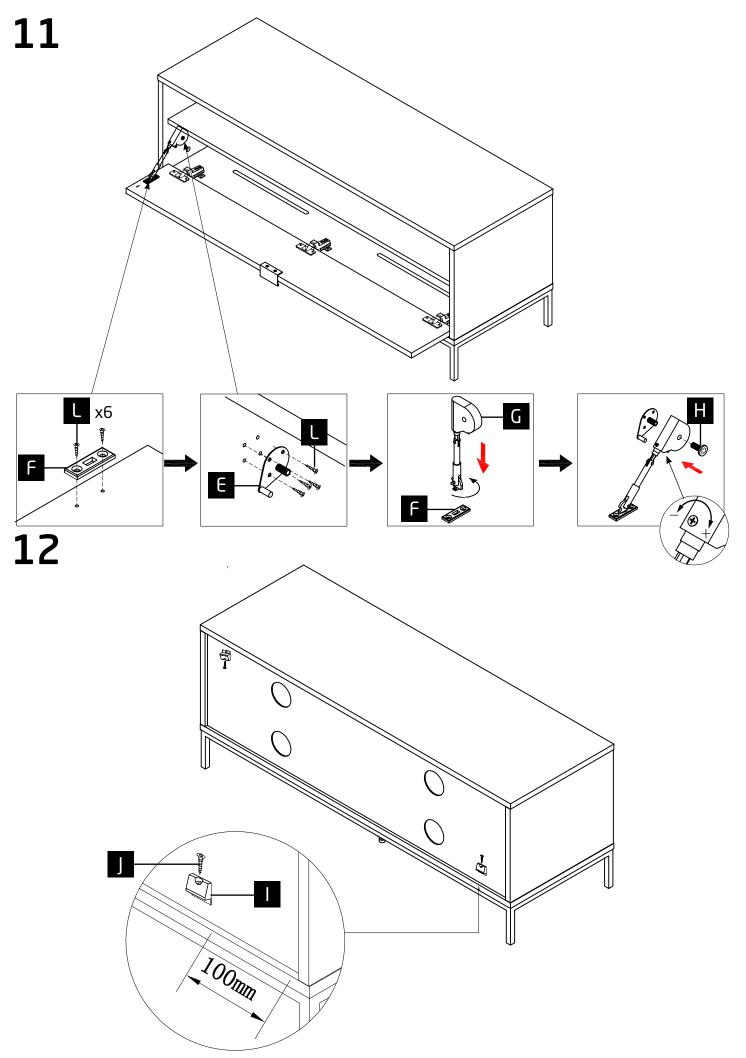


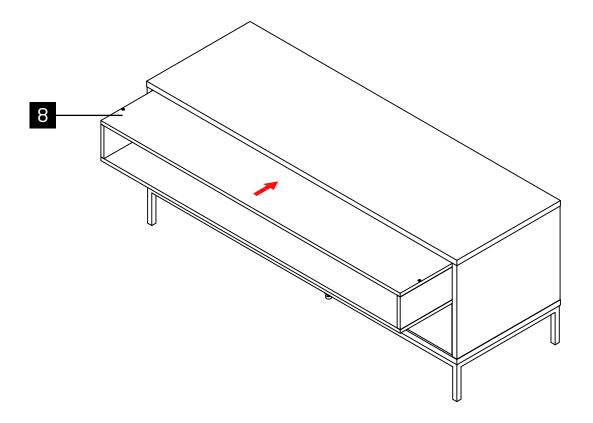












alphason

# Continue for UNIFIT TV BRACKET assembly instructions (ITEM SOLD SEPARATELY)

