EQUINOX

PRO DJ Booth System MKII

User Manual



Order code: EQLED025P



WARNING

FOR YOUR OWN SAFETY, PLEASE READ THIS USER MANUAL CAREFULLY BEFORE YOUR INITIAL START-UP!



- · Site the booth on a level, stable surface
- Booth must be unfolded and setup as per diagram overleaf.
- Incorrect setup may lead to additional stress on the frame and components.
- · Take care to keep fingers, body parts and loose clothing away from moving parts
- Shelf loading: 25kg max. (evenly distributed)
- · Do not stand or sit on the shelf

PRO DJ Booth System MKII

This Equinox PRO DJ Booth system comes supplied with a sturdy shelf, carry bag and white and black lycra covers. Additionally you can create a white starcloth effect when combining the white lycra supplied and the optional black starcloth.

Specifications	
Dimensions	1302 x 170 x 700mm (folded) 1298 x 2000 x 730mm (set-up) 885 x 1950 x 705mm (internal)
Shelf height	885mm
Shelf max. load	25kg (evenly distributed)
Frame weight	8.2kg
Shelf weight	9.7kg
Weight	22kg
Order code	EQLED025P



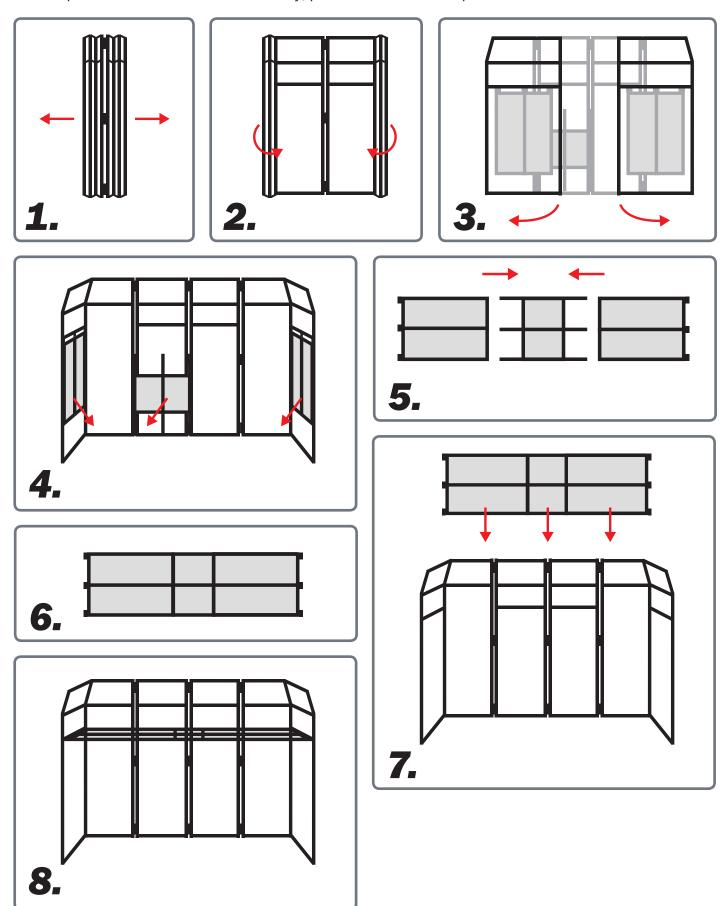
Includes sturdy shelf to support a variety of equipment



Carry Bag Included




To set up the PRO DJ Booth stand correctly, please follow the 7 steps below.







Please contact your local retailer to purchase these accessories.



Optional LED Starcloth System, Black cloth, CW Order code: EQLED025B



Optional Tri LED Starcloth System, Black cloth Order code: EQLED025F



Additional white lycra available to purchase should you need one in the future

Order code: EQLED025C



You can also create a white starcloth effect by covering the optional black starcloth with the supplied white lycra